

Book Card



MOLLY IN EMMETT'S

Molly and Emmett's Camping Adventure

Use guide for Planning A Campout in back of book to set up & have fun with a backyard campout! Measure tent size with measuring tape. Wear Imagination Butterfly Band to help your imagination create a wilderness where you are. Make up stories about it, cloud shapes or star constellations. Look at stars & clouds through binoculars. Use flashlight to do shadow plays on tent walls!

by Marylin Hafner





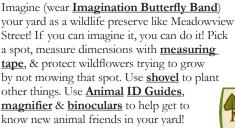
Book Card

Book Card

Miami County Park District



On Meadowview Street



hv Henry Cole

lenru Cole



The Wind's Garden

Garden hunt! In yard/neighborhood, look for man made & wind made gardens: tiny gardens in sidewalk cracks or big field gardens! Use shovel to plant seeds for your garden. Help the wind plant garden by tossing tree helicopter seeds and blowing dandelion parachutes. Examine seeds with magnifier. Use compass – which way is wind blowing? Someone blow seeds, you catch with net or hands and plant!

by Bethany Robert




Book Card



Come to the Meadow

Go to a meadow, park or your back yard. Have a family picnic! Can you spot vanilla ice cream clouds (wear Imagination Butterfly Band)? Or a spider spinning a web? (Use your Spider ID Guide to find its name). Fly a kite or frisbee! Find nature's treasures to put in treasure box. Birdwatch with binoculars.

Lay in the grass, use magnifier to see tiny creatures at your picnic! Match colors at your picnic to color chips in rainbow tool bag.




The Curious Garden

Find a crack in some pavement, or bare soil in a forgotten corner of your yard. Are there plants trying to grow there that you could help turn into your own "curious garden"? Use shovel to move dirt in. Use measuring tape to measure garden. Use magnifier to look closely at tiny plants. PICTURE IDEA: Imagination Butterfly Band in that spot before & then a few weeks after!

by Peter Brown

No south the phone of the second of the second of the second of the Miami County Park District uest






Mud

Squish barefoot in some "happy" mud! Make it "slurp, splat, sop" through toes and fingers! Take shovel and dig in it to make new noises! Decorate your face with mud & then do a barefoot mud dance! Use net to find things in muddy water. Make mud handprint in journal! Measure your handprint with measuring tape. PICTURE IDEA:

by Mary Lyn Ray



families to nature through ex



Puddles

Jump in puddles! Measure puddle with measuring tape. How much does it shrink each day? Use net to sift things out of puddles. Use shovel or stick to dig trench to connect two puddles or drain one. Toss in pebbles, nuts, leaves, sticks - which float/sink? Help worms out of puddles on to grass. Watch worms at night with flashlight. PICTURE IDEA: Imagination Butterfly Band in puddle!

by Jonathan London



Vight

Night Letters

Explore your backyard before nightfall with journal, magnifier and flashlight. Look for messages that nature has left you! Wear Imagination Butterfly **Band** to help you imagine what your nature friends are saying. JOURNAL IDEA: Write the messages. Look for pictures of the animals who left messages in Animal ID Guides. Use Animal Track ID Sheet to ID them. Use Binoculars to look for

by Palmyra LoMonaco

messages from moon & stars in the night sky.

The second state and the second state and the second state of the



and the second the second the second the second second second second second second second second second second

Book Card





mail and the shine of the sould be the sould be the sould be the

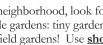
Book Card











uest 🏘

Imagination Butterfly Band on your muddy toes!

The second straight the se

Book Card

